**ORIGINAL RESEARCH** 

# Changes in soil nutrient status of a coarse-textured Ultisol and tomato growth performance following composted sawdust-household waste application

### Benedict O. Unagwu<sup>\*</sup>, Chukwuma I. Obiora, Ginika M. Ajoagu

Received: 28 June 2022 / Accepted: 19 April 2023 / Published online: 29 April 2023

#### Abstract

**Purpose** Waste disposal poses serious environmental challenges to mankind. This precipitated the quest for an eco-friendly waste management approach to minimize the challenges wastes pose to the ecosystem and proffer alternative use for these wastes.

**Method** A field study was carried out at the University of Nigeria Nsukka Teaching and Research Farm to investigate the effects of composted sawdust-household waste (SHW) with or without inorganic fertilizer addition on soil chemical properties and tomato performance. The experiment was arranged in a randomized complete block design with five treatments and three replications. The treatments were: 50% NPK + SHW 20 t/ha, SHW 40 t/ha, SHW 20 t/ha, 100% NPK, and Control.

**Result** The amended treatments, except 100% NPK, increased the soil pH by 3-8%, available P by 14-29%, and soil organic matter by 1.5-9.8%. Control and 100% NPK treatments had no significant effect on the soil's chemical properties. SHW 40 t/ha had significantly taller plants and a higher number of plant leaves relative to other treatments. The amended treatments recorded significantly weightier fresh root weight, dry root weight, fresh shoot weight, and dry shoot weight relative to the control treatment. Overall, SHW treatments application had more pronounced effects on plant biomass than on plant vegetative growth.

**Conclusion** The study suggests that composted SHW can be a viable option over chemical fertilizer for tomato cultivation as well as good soil conditioners.

Keywords Compost, Household waste, NPK fertilizer, Sawdust, Tomato performance

## Introduction

Globally, wastes pose serious environmental problems, especially in developing countries. Rapid population growth, change in consumption patterns due to slightly improved standard of living and lack of efficient waste management system contribute to the volume of waste generated (Alam et al. 2008). Ineffective and improper management of waste poses enormous threats to the environment by causing air, soil, and water pollution, which inadvertently contributes to climate change impact (Ayilara et al. 2020). Composting is a widely accepted way of managing biodegradable wastes, by biologically degrading organic materials under aerobic conditions to produce a safe and stable humus-like prod-

Benedict O. Unagwu benedict.unagwu@unn.edu.ng

Department of Soil Science, University of Nigeria, Nsukka 410001, Enugu State, Nigeria

uct (Fernández et al. 2014). Waste composting is gaining popularity since it is cost-effective, environmentally friendly (Li et al. 2013, Ayilara et al. 2020), and the end product can be used as biofertilizer. Composting adds value to wastes, which could be used for soil organic matter restoration (Hargreaves et al. 2008 Zhao et al. 2012).

Composted waste also impacts on soil physicochemical and microbial properties (Zhong et al. 2010; Tzortzakis et al. 2012; Wei et al. 2015) as well as remediates contaminated soils (Zeng et al. 2015). Tomato (*Solanum lycopersicum* L.) is the third most important commercial vegetable in Nigeria after onions and pepper.

The annual production of tomatoes in Nigeria is about 2 million (2,000,000) tonnes (Ugonna et al. 2015). Over 80% of tomatoes is produced in the Northern part of Nigeria, where the climatic conditions, especially low rainfall and better soil conditions favour the growth of tomatoes (Shiyam et al. 2017). Tomato is rich in vitamins, minerals, and antioxidants, which help not only in controlling cancer but also in improving the overall health status (Ugonna et al. 2015). Tomato plant requires balanced soil nutrients and water for any meaningful yield (Azad 2000). With adequate nutrient provisioning, the fruit quality, such as size, colour, and taste of tomato, is enhanced (Azad 2000). Low soil fertility and unfavorable soil physical properties such as high bulk density, and low aggregate stability are among the factors that contribute to low crop yield in Nigeria. Mba (2006) opined that most African soils are poor in soil fertility status, which is a major overriding constraint that affects all aspects of crop production. Significant declines in soil organic matter lead to the deterioration of soil physical properties and imbalances in soil mineral content (Mrabet et al. 2001; Unagwu 2019). To maintain high crop productivity and improve soil properties, application of organic materials are highly

recommended (Unagwu et al. 2021). Compost improves mineral nutrition of plants, particularly nitrogen, phosphate and potassium nutrition (Hasyim et al. 2014; Abdel-Fattah and Merwad 2015). Compost application has positive effect on plant growth (Rajaie and Tavakoly 2016) and on crop yields such as vine (Korboulewsky et al. 2004); rice (Kavitha and Subramanian 2007); wheat (Abedi et al. 2010); maize (Ogbonna et al. 2012) and water leaf (Uko et al. 2013). In addition to supplying plant nutrients, compost application improves the soil physical properties (Adeleye et al. 2010) by enhancing soil water holding capacity, infiltration, and aeration. Compost application also improves soil structure and reduces erosion as well as enhances the soil microbial activities, which promotes nutrient supply (Weber et al. 2014). There are limited studies on the use of compost to enhance soil properties for crop production in Nsukka, Southeastern Nigeria. More so, Nsukka produces sawdust in abundance, which is often burnt as a way of disposal, thus polluting the environment. This study examined the efficacy of sawdust-household compost application in improving the soil properties for tomato production in Nsukka.

# Materials and methods

#### Site description

The experiment was carried out at the Faculty of Agriculture's Teaching and Research Farm, University of Nigeria, Nsukka. Nsukka is located at latitude 06° 52'N and longitude 07° 24'E at an altitude of approximately 400 m above sea level. Nsukka climate is characterized by mean annual rainfall of about 1600 mm and mean annual evapotranspiration (ET) of about 1560 mm. The temperature is relatively high throughout the year, with mean minimum and maximum annual values of 21°C and

31°C, respectively. The soil is a deeply weathered brownish red coarse-textured ultisols that is characteristically low in organic matter (Unagwu et al. 2021).

# Compost production, treatments and experimental design

A 3 m  $\times$  3 m  $\times$  3 m pith was dug for the purpose of collecting and composting sawdust and household wastes. The household wastes comprised banana peels, spoilt oranges, yam peels, eggshells, and potato peels. The sawdust and household wastes mix were in the ratio of 30:70. There is huge quantity of sawdust in Nsukka, but sawdust is rarely used as soil amendments for crop production due to its inherit low nutrient content. The choice of incorporating sawdust in the mix is to provide carbon and enrich the soil organic matter content. The compost heap was irrigated with one liter of water and manually turned at three-day intervals, for a period of 96 days, until the compost is mature, cured, and ready for use (Ayilara et al. 2020). The present experiment was set up in a randomized complete block design with five treatments and three replications. The treatments were: 50% NPK + sawdust-household (SHW) 20 t/ha; SHW 40 t/ha; SHW 20 t/ha; 100% NPK and Control, zero addition. The treatments were weighed out, spread on the experimental area, incorporated into the soil, then watered and left for two weeks to stimulate soil microbial activities. The experimental plot size was 9 m  $\times$  4 m (36 m<sup>2</sup>) while the sub-plot was 60  $cm \times 100 cm (0.60 m^2)$ . The experimental plot was manually cleared using a cutlass, then ridged with a handheld hoe. Prior to experimental plot establishment, tomato seeds, UC 82B variety, were sown in a flat nursery bed and later transplanted to the field, one month after emergence. The tomato seedlings were transplanted at the rate of one seedling per

hole at a spacing of 20 cm by 20 cm. After transplanting, the seedlings were irrigated twice daily (mornings and evenings) at two (2)-day intervals for a period of two (2) weeks. This is to reduce shock due to the transplanting process and ensure plant quick establishment in the new environment. The experimental sub-plots were manually weeded at three-week intervals throughout the duration of the study.

#### Plant growth parameters assessment

The plant parameters measured were: plant height; number of plant leaves, number of plant branches, stem girth, plant root length, and fresh and dry plant biomass. Except for plant root length, fresh biomass, and dry plant biomass data, which were taken after plant harvest, the other plant parameters were taken at weekly intervals from 14-71 days after transplanting. The plant height and plant root length were obtained with the aid of measuring tape, while the number of plant leaves and plant branches was obtained by counting. The plant stem girth was obtained with the aid of a micrometer screw gauge. Prior to measuring the plant root length, the tomato plant was carefully uprooted when the soil was wet, to minimize damage to the plant roots; then gently rinsed with water to remove soil particles that adhered to the plant roots. Plant root length and fresh biomass were obtained from freshly uprooted plants while the dry biomass was obtained after air-drying the fresh plant biomass for a week period. These plant data were taken from four tagged middle tomato plants in each experimental sub-plot.

#### Soil sampling and analysis

Soil samples were collected from the field prior to crop establishment and after crop harvest. The soil samples were analysed in the laboratory for pH, nitrogen, available phosphorus, potassium, organic carbon, organic matter, cation exchange capacity, and electrical conductivity. Soil pH was determined using a glass electrode pH meter in water in the ratio of 1:2.5 (Maclean 1982).

Organic carbon content was determined by the wet dichromate acid oxidation method (Nelson and Sommers 1982), then the organic matter was obtained by multiplying the organic carbon value by a factor of 1.724. Kjeldahl method was used to determine soil total nitrogen (Bremner and Mulvaney 1982) while available phosphorus was determined using Bray II method (Bray and Kurtz 1945). Exchangeable potassium and sodium were determined by flame photometer as described by Rhoades (1982). The soil cation exchange capacity was obtained via the ammonium acetate method (Chapman 1965).

Percentage changes in the soil properties relative to the initial soil nutrient status were obtained by calculation, thus:

$$K = \frac{Y - X}{V} * 100$$

where K is the percentage change in the soil properties

X is the initial soil properties prior to amendment application

Y is the soil properties after plant harvest

#### Statistical analysis

All the data obtained were subjected to analysis of variance (ANOVA) using Genstat 9.2 edition. The treatment means were compared using Fisher's least significant difference at 5% probability level.

## **Results and discussion**

The soil test showed low fertility status based on the initial soil chemical properties (Table 1). The soil test pH tended to be neutral (6.7) and had low organic matter contents (2.56%) (Unagwu 2019). Total N and available phosphorus were low 0.14% and 0.07 mg/kg, respectively (Unagwu 2019) (Table 1). It is worth mentioning that, prior to this study, the test field was fallowed for one year after it had been under mixed cropping for about four years. The low nutrient status of the test soil is typical of most soils in Southeastern Nigeria. This is why the region is associated with low arable crop yields. Hence, there is need to enhance the soil fertility conditions of the test soil to boost food production. The chemical composition of sawdusthousehold waste compost (SHW) was relatively high in the essential nutrients required for the growth and development of the plant (Table 1). The SHW pH was alkaline and had about 78% organic matter content (Table 1).

<b>T I 1 D 1' 1</b>	• 1 1	• • •	• 1		1 '1 1
Table 1 Baseline che	mical character	istics of org	anic amendi	nent and initi	al coll cample
<b>Lable L</b> Dasenne ene	milliour character	istics of org	and amenun	nome and minu	ai son sampie

Treatments	pН	pН	Total	Available	Organic	Exchangeable	Exchangeable	CEC
	$H_2O$	KCl	Nitrogen	phosphorus	Matter	Na	Κ	cmol/kg
			%	mg/kg	%	cmol/kg	cmol/kg	
SHW	9.6	9.0	0.63	1.34	77.6	0.18	0.54	-
Soil sample	6.7	6.3	0.140	0.07	2.56	0.07	0.20	8.40

SHW, sawdust-household waste compost

#### The effects of treatments on soil properties

Following SHW application, 50% NPK + SHW 20 t/ha treatment had significant (p < 0.05) increase (4.35%) in soil pH level relative to the control treatment and other amended treatments (Table 2). However, SHW 20 t/ha, SHW 40 t/ha and 100% NPK treatments had no significant effect on the soil pH relative to the control treatment. The soil Electrical conductivity was not significantly (p > 0.05)affected following treatment application (Table 2). Treatments SHW 40 t/ha and SHW 20 t/ha had significantly higher total N relative to 50% NPK + SHW 20 t/ha, 100% NPK and control treatments. Although, treatment SHW 40 t/ha had the highest (p < 0.05; 0.133%) total N content, it was statistically at par with SHW 20 t/ha treatment. The trend in the total N content is as follows: SHW 40 t/ha > SHW 20 t/ha > 50% NPK + SHW 20t/ha > 100% NPK = control treatment. Except for SHW 40 t/ha treatment, which had the highest (p < 0.05; 0.09 mg/kg) available P, the available P associated with all the other treatments did not differ statistically (Table 2).

The trend in the soil available P is as follows: SHW 40 t/ha > 50% NPK + SHW 20 t/ha  $\ge$  SHW 20 t/ha = 100% NPK  $\ge$  control. Except for 100% NPK and SHW 40 t/ha treatments, which recorded a significantly lower exchangeable K as compared with the control treatment, all other treatments did not differ statistically in their soil exchangeable K. Except SHW 40 t/ha treatment, all other amended treatments had a significantly higher exchangeable Mg relative to the control treatment.

100% NPK treatment had the highest (p < 0.05; 1.70 mg/kg) exchangeable Mg although, it was statistically at par with 50% NPK+SHW 20 t/ha treatment, while SHW 40 t/ha had the least (0.70 mg/kg) value. The trend in the exchangeable Mg is thus: 100 NPK  $\geq$  50% NPK + SHW 20 t/ha > SHW 20 t/ha > control > SHW 40 t/ha.

Treatments application had no significant (p > 0.05) effect on soil cation exchange capacity, CEC. As anticipated, the amended treatments, except for 100% NPK, had significant (p < 0.05) effect on the soil organic matter (SOM) content. SHW 40 t/ha treatment recorded the highest (2.81%) SOM. SHW 40 t/ha treatment had 37.8% higher SOM content relative to the control treatment.

Similarly, 50% NPK + SHW 20 t/ha and SHW 20 t/ha treatments had 27% and 27.5% higher SOM as compared with the control treatment, respectively. In contrast, SOM associated with 100% NPK treatment was 14.2% lower than that in the control treatment, although both treatments are statistically the same.

The higher SOM recorded for SHW 40 t/ha treatment can be attributed to the high application rate. The results obtained corroborate the findings of other studies.

For instance, Sayğı (2021) found that poultry manure, slurry manure, and green manure application increased exchangeable K, available P, and total N. Karmakar et al. (2013) reported increases in soil chemical properties (pH, exchangeable K, available P, total N, and organic matter) following the application of organic amendment (farm yard manure and vermicompost) relative to the control treatment.

Unagwu et al (2019) reported that the application of mushroom compost, poultry manure, and PAS-100 (commercially composted household waste) compost improved the chemical soil conditions of a degraded ultisol relative to the untreated control.

Int. J. Recycl. Org. Waste Agric, Special Issue: 179-190, Summer 2023

					1 1		1		
Treatments	pН	pН	EC	Total	Available	Ex. K	Ex. Mg	CEC	Organic
	$H_2O$	KCl	µs/cm	Ν	Р	mg kg <sup>-1</sup>	mg kg <sup>-1</sup>	mg kg <sup>-1</sup>	Matter %
50% NPK	7.2	6.5	69.5	0.112	0.08	0.135	1.30	8.80	2.59
+SHW 20									
t/ha									
SHW 40 t/ha	6.9	6.3	59.5	0.133	0.09	0.105	0.70	8.40	2.81
SHW 20 t/ha	6.9	6.6	64.0	0.126	0.07	0.155	1.20	8.20	2.60
100% NPK	6.8	6.5	60.0	0.105	0.07	0.110	1.70	8.60	1.75
Control	6.9	6.6	71.0	0.105	0.06	0.145	0.60	9.00	2.04
LSD	0.10	0.24	NS	0.009	0.02	0.020	0.45	NS	0.39

 Table 2 Effect of treatment application on soil chemical properties after crop harvest

SHW; Sawdust-household waste compost, EC, Electrical conductivity; Avail., Available, CEC; Cation exchange capacity; Ex., exchangeable; LSD, least significant difference

The present study shows that treatments application has positive effects on soil properties. This is evidenced by the percentage changes in the soil parameters measured at the end of study relative to the initial soil characteristics (Table 3). Relative to the initial soil pH (6.7), treatment 50% NPK + SHW 20 t/ha increased the soil pH by 7.5%, which is about 60-77.8% more than the contributions from treatments SHW 40 t/ha, SHW 20 t/ha, control and 100% NPK, respectively. Treatment 100% NPK contributed the least effect in improving the soil pH. This may explain why application of inorganic NPK fertilizers often has negative effects on soil pH conditions. This observation corroborates other research findings. For instance, Lee et al. (2019) reported a plunge in the soil pH for the control and NPK fertilizer treatments relative to the organic amended treatments. Unagwu et al. (2019) reported decreases in soil pH for organic amendment with NPK addition as compared with treatment application without NPK addition.

For Total N and exchangeable K, all the treatments applied had a negative contribution to the soil. The possible reason for the observed negative contribution may be linked to plant nutrient uptake. Study shows that N is a critical nutrient required for better quality and yield of tomato since N stimulates the vegetative growth and flowering of tomato plant (Direkvandi et al. 2008; Du et al. 2018). Secondly, unlike available P and organic matter content, the sawdust-household waste compost that was used as soil conditioner was not superbly rich in total N and exchangeable K when compared with the values obtained for the initial soil properties (Table 1). These, no doubt could contribute to the observed negative contributory effect. 50% NPK + SHW 20 t/ha and SHW 40 t/ha treatments enhanced the soil available P by 14.3% and 28.6% while the control treatment depleted soil available P by 14.3%. Treatments 100% NPK and SHW 20 t/ha showed no contributory effect on soil available P probably due to plant nutrient up. Further, the amended soils with or without NPK addition had positive contributory effect on the soil organic matter content relative to the 100% and control treatments (Table 3). Treatment SHW 40 t/ha had the highest (9.8%) contributory effect on soil organic matter content followed by Treatments SHW 20 t/ha (1.6%) and 50% NPK + SHW 20 t/ha (1.2%). Treatment 100% NPK had least contributory effects on the soil organic matter content. This study confirms reports of other studies on the roles of organic amendment application in enhancing soil organic matter content and the negative contributory effects of chemical fertilizer application on soil organic matter content (Unagwu et al. 2019, Unagwu et al. 2021, Sayğı 2021).

Treatments	pH_H <sub>2</sub> O	Total N	Available P	Exchangeable K	Organic Matter
	(%)	(%)	(%)	(%)	(%)
50% NPK + SHW 20 t/ha	7.5	-19.7	14.3	-32.5	1.2
SHW 40 t/ha	3.0	-5.0	28.6	-47.5	9.77
SHW 20 t/ha	3.0	-10.0	0.0	-22.5	1.56
100% NPK	1.5	-25.0	0.0	-45.0	-31.6
Control	3.0	-25.0	-14.3	-27.5	-20.3

Table 3 Percentage change in the key soil properties relative to the initial soil nutrient status

SHW; Sawdust-household waste compost

# The effects of treatments application on plant growth parameters

Treatments application had varied effects on the tomato plant height throughout the plant vegetative growth stage (Fig. 1). Plots amended with SHW 40 t/ha treatment maintained significantly taller plants

from 2-8 weeks after transplanting (WAT) relative to other treatments. In contrast, 50% NPK + SHW 20 t/ha treatment had the shortest plant heights from 2-7 WAT except at 8 WAT, where it was statistically at par with SHW 20 t/ha and control treatments.

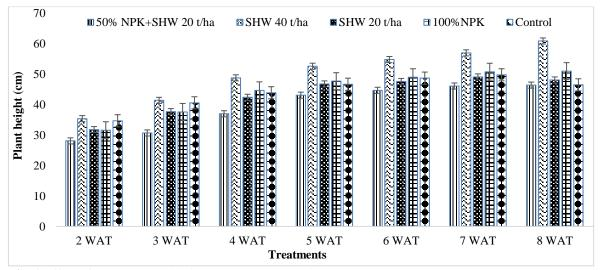


Fig. 1 Effect of treatment application on tomato plant height

SHW: Sawdust-household waste compost; WAT: Weeks after transplanting; bars represent least significant difference (LSD)

At 2 and 4 WAT, treatment SHW 40 t/ha had significantly (p < 0.05) greater number of plant leaves as compared with all other treatments (Fig. 2). From 5-8 WAT, SHW 40 t/ha and 100% NPK treatments did not differ significantly in their effects on the number of tomato leaves but both

treatments had the greatest (p < 0.05) number of plant leaves. From 4-8 WAT, treatments 50% NPK + SHW 20 t/ha, SHW 20 t/ha and control did not differ (p < 0.05) in their effect on the number of tomato plant leaves.

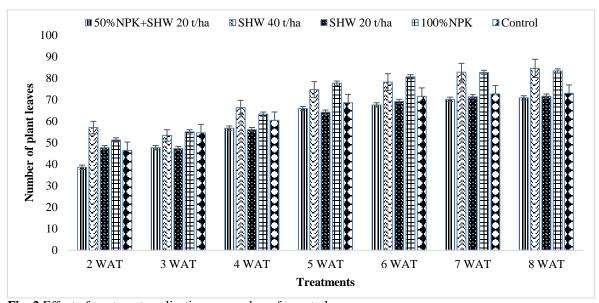


Fig. 2 Effect of treatment application on number of tomato leaves

SHW: Sawdust-household waste compost; WAT: Weeks after transplanting; bars represent; bars represent least significant difference (LSD)

SHW 40 t/ha and 100% NPK treatments differed statistically but had the greatest (p < 0.05) number of branches as compared with all other treatments (Table 4). Similar to the trend observed in Fig. 2, treatments 50% NPK + SHW 20 t/ha, SHW 20 t/ha and control did not differ significantly (p < 0.05) in their effect on the number of plant branches produced. There is no clear cut pattern on the effect of treatment application on tomato stem girth (Table 4). Composts, like other organic amendments, are slow in releasing their nutrient content. Thus, the varied effects on the plant height, number of plant leaves, number of branches and stem girth following treatments application can be ascribed to the amount of nutrients available for plant uptake at the various stage of plant development. The observed positive tomato growth performance can be attributed to improve soil conditions, which enhanced nutrient uptake following organic amendment application. The present data support the reports of Sayğı (2021) whose findings showed that poultry manure, slurry manure, green manure application had better plants performance relative to the control treatment. The author attributed the better plant performance to improving in soil K, available P, total N, and organic matter following treatments application.

# Effect of treatment on tomato plant root length, fresh and dry plant biomass

Plant root length, fresh root weight and dry root weight were significantly affected following treatments application (Table 5). Tomato plants grown on SHW 40 t/ha treated plots had the longest root length (9.28 cm) but were not significantly longer when compared with all other treatments. The amended treatments, except 100% NPK, had higher (p < 0.05) fresh root and dry root biomass as compared with the control treatment. Across the organic amended treatments, SHW 20 t/ha treatment had a significantly (p < 0.05) higher fresh root (6.86 g)

and dry root (2.73 g) biomass relative to 50% NPK + SHW 20 t/ha and SHW 40 t/ha treatments.

Treatments	2 WAT	3 WAT	4 WAT	5 WAT	6 WAT	7 WAT	8 WAT
		Number o	of plant bra	nches			
50% NPK +SHW 20 t/ha	8.0	9.60	11.9	13.0	13.3	14.9	14.9
SHW 40 t/ha	9.7	10.7	13.6	14.9	15.9	17.3	17.7
SHW 20 t/ha	8.4	9.40	12.4	12.7	13.8	14.2	14.3
100% NPK	9.8	10.8	11.6	15.7	16.7	16.8	16.8
Control	9.2	10.7	11.9	13.2	14.1	14.2	14.3
LSD	1.48	1.18	1.50	2.20	2.58	2.09	1.98
		Sten	n girth (cm)	)			
50% NPK +SHW 20 t/ha	1.49	1.70	1.89	1.98	2.02	2.6	3.0
SHW 40 t/ha	1.74	2.00	2.07	2.26	2.38	2.8	3.3
SHW 20 t/ha	1.56	1.73	2.24	2.34	2.40	2.7	3.5
100% NPK	1.74	1.97	2.11	2.19	2.34	2.6	3.4
Control	1.57	1.79	2.12	2.10	2.20	2.4	3.1
LSD	0.25	0.34	0.31	0.35	0.43	0.17	0.36

Table 4 Effect of treatment on tomate	o plant growth parameters

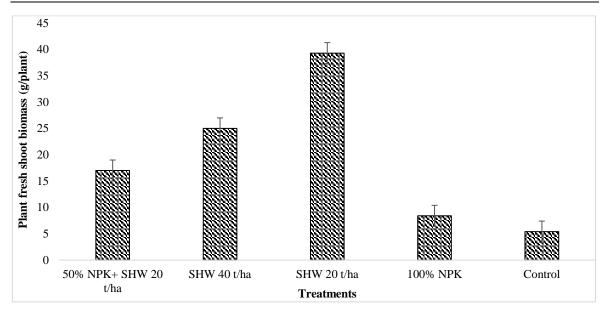
SHW: Sawdust-household waste compost; WAT: Weeks after transplanting; LSD, least significant difference.

Treatments	Plant root length	Plant fresh root weight	Plant dry root weight
	( <b>cm</b> )	(g/plant)	(g/plant)
50% NPK +SHW 20 t/ha	8.83	2.20	1.36
SHW 40 t/ha	9.28	4.10	2.18
SHW 20 t/ha	8.94	6.86	2.73
100% NPK	8.53	1.60	1.19
Control	8.78	0.70	0.94
LSD	NS	1.35	0.313

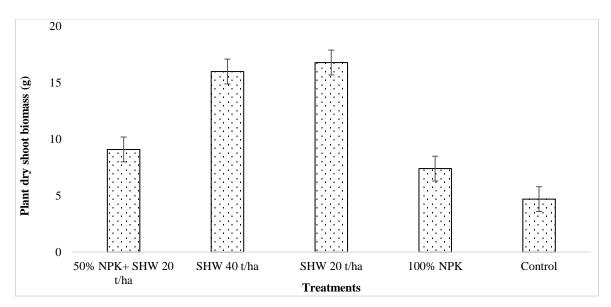
Table 5 Effect of treatment application on tomato plant root length, fresh and dry root biomass
---

SHW: Sawdust-household waste compost; LSD: least significant difference

Treatments effect on tomato fresh shoot biomass varied (p < 0.05) across the treatments (Fig. 3). SHW 20 t/ha treatment had highest (38 g/plant) fresh shoot biomass relative to all other treatments while the control treatment gave the least (3.8 g/plant) fresh shoot biomass. The result (Table 5) shows that treatment effect on tomato fresh shoot biomass was as follows: SHW 20 t/ha > SHW 40 t/ha > 50% NPK + SHW 20 t/ha > 100% NPK > control. A similar trend was observed for tomato dry shoot biomass, except that treatment SHW 20 t/ha and SHW 40 t/ha treatments were statistically at par (Fig. 4).



**Fig. 3** Effect of treatment application on tomatoes fresh shoot biomass (g) SHW: Sawdust-household waste compost; bars represent least significant difference (LSD)



**Fig. 4** Effect of treatment application on tomatoes dry shoot biomass (g) SHW: Sawdust-household waste compost; bars represent least significant difference (LSD)

Tomato yield data was not presented. This is because, beyond 10 WAT, there was pest infestation, silver leaf whitefly (*Bemisia tabaci* Gennadius), which infected the experimental plots. The attack had huge impact on the plants resulting to loss of tomato fruits produced due to fruit abortion. Studies have shown that pesticide application can have negative effects on soil properties (Aktar et al. 2009, Sebastian et al. 2017) as soil microbial biomass (Widenfalk et al. 2008), whose activities help in organic matter decomposition, could be negatively affected. Thus, no pesticides were applied for fears of contaminating the experimental objectives, one of which was to evaluate the effect of treatment application on soil nutrient status.

The observed pest attack in addition to low soil nutrient status, that is associated with soils of southeastern Nigeria, is among the challenges hampering tomato production in Nsukka, southeastern Nigeria.

### Conclusion

SHW treatments application has varying effects of on soil properties as well as on tomato growth parameters measured. While SHW 40 t/ha treatment tended to outperform the other treatments regarding some measured plant growth parameters, SHW 20 t/ha treatment showed superiority over the other treatments regarding the plant biomass obtained. Overall, no clear trajectory effect was observed across the SHW treatments although, SHW treatments outperformed all other treatments. The present study suggests that composted sawdusthousehold waste can be a viable option over chemical fertilizer for tomato cultivation as well as a good soil conditioner.

#### **Compliance with ethical standards**

Conflict of interest The authors declare that there are no conflicts of interest associated with this study.

**Open Access** This article is distributed under the terms of the Creative Commons Attribution 4.0 International License (http://creativecommons.org/licenses/by/4.0/), which permits unrestricted use, distribution, and reproduction in any medium, provided you give appropriate credit to the original author(s) and the source, provide a link to the Creative Commons license, and indicate if changes were made.

#### References

- Abdel-Fattah MK, Merwad AMA (2015) Effect of different sources of nitrogen fertilizers combined with vermiculite on productivity of wheat and availability of nitrogen in sandy soil in Egypt. Am J Plant Nutr Fertil Technol 5:1-8. http://doi:10.3923/ajpnft.2015.50.60
- Abedi T, Alemzadeh A, Kazemeini SA (2010) Effect of organic and inorganic fertilizers on grain yield and protein banding pattern of wheat. Aust J Crop Sci 4:384-389
- Adeleye EO, Ayeni LS, Ojeniyi SO (2010) Effect of poultry manure on soil physic-chemical properties, leaf nutrient contents and yield of yam (*Dioscorea rotundata*) on Alfisol in Southwestern Nigeria. J Am Sci 6(10):871-87
- Aktar W, Sengupta D, Chowdhury A (2009) Impact of pesticides use in agriculture: their benefits and hazards. Inter Discip Toxicol 2(1):1–12.

https://doi:10.2478/v10102-009-0001-7

Alam R., Chowdhury MAI, Hasan GMJ, Karanjit B, Shrestha LR (2008) Generation, storage, collection and transportation of municipal solid waste: A case study in the city of Kathmandu, capital of Nepal. Waste Manag 28(6):1088–1097.

https://doi.org/10.1016/j.wasman.2006.12.024

- Ayilara SM, Olanrewaju OS, Babalola BO, Odeyemi O (2020) Waste management through composting: Challenges and Potentials. Sustain 12:44-56. https://doi:10.3390/su12114456
- Azad AK (2000) Effects of plant spacing, source of nutrients and mulching on growth and yield of cabbage. M. Sc. Thesis. Department of Horticulture, Bangladesh Agriculture University Mymensingh, pp 15-40
- Bray RH, Kurtz NT (1945) Determination of total organic and available form of phosphorus in soil. Soil Sci 59:39-45
- Bremner JM, Mulvaney CS (1982) Nitrogen. In AI Page, RH Miller, DR Keeney (Eds.), Method of soil analysis, part 2, Agron Monogr. 9, 2nd ed. Madison: ASA. pp. 159– 165
- Chapman HD (1965) Cation exchange capacity In: CA Black, LE Ensminger, FE Clark (Eds.) Methods of soil analysis. Agronom 9. American Society of Agronomy, Maidson, Wisconsin. USA. 891-901
- Direkvandi SN, Ansari NA, Dehcordie FS (2008) Effect of different levels of nitrogen fertilizer with two types of bio-fertilizers on growth and yield of of cultivars of tomoato (*Lycopersion esculentum* Mill). Asian J Plant Sci 7:757-761.

https://doi.org/10.3923/ajps.2008.757.761

- Du Y, Niu W, Gu X, Zhang Q, Cui B (2018) Water- and nitrogen-saving potentials in tomato production: A metaanalysis. Agric Water Manage 210:296-303. https://doi.org/10.1016/j.agwat.2018.08.035
- Fernández JM, López-de-Sá EG, Polo A, Plaza C (2014) Short term stabilization of organic matter in physically, chemically, and biochemically protected pools in soils amended with municipal wastes. Clean-Soil Air Water 42:487–493. https://doi.org/10.1002/clen.201300127
- Hargreaves JC, Adl MS, Warman PR (2008) A review of the use of composted municipal solid waste in agriculture. Agric Ecosyst Environ 123:1–14. https://doi.org/10.1016/j.agee.2007.07.004
- Hasyim H, Ishii Y, Wadi A, Idota S (2014) Effect of digested effluent of manure on soil nutrient content and production of dwarf napier grass in southern Kyushu, Japan. J Agron 13:1-11. https://doi.org/10.3923/ja.2014.1.11
- Karmakar S, Brahmachari K, Gangopadhyay A (2013) Studies on agricultural waste management through preparation and utilization of organic manures for maintaining soil quality. Afr J Agric Res 8(48):6351-6358. http://doi.org/10.5897/AJAR2013.7308
- Kavitha R, Subramanian P (2007) Effect of enriched municipal solid waste compost application on growth, plant nutrient uptake and yield of rice. J Agron 6:586-592.

http://doi.org/10.3923/ja.2007.586.592

- Korboulewsky N, Robles C, Garzino S (2004) Effects of sewage sludge compost on volatile organic compounds of wine from Vitis vinifera cv. Red grenache. Am J Enol Vitic 55:412- 416
- Lee J, Luyima D, Lee J, Kim S, Son M, Yoon C, Choi Y, Choi H, Shinogi Y, Park KW, Oh T (2019) Effects of two biochar–based organic amendments on soil chemical properties and productivity of selected vegetables. J Fac Agr Kyushu Univ 64(1):39–46.

https://doi.org/ 10.5109/2231632

Li Z, Lu H, Ren L, He L (2013) Experimental and modelling approaches for food waste composting. Chemosphere 93(7):1247-1257.

http://doi.org/10.1016/j.chemosphere.2013.06.064

- Maclean EO (1982) Soil pH and line requirements. In: Edited by Page et al., Methods of soil Analasysis part II, Agro 9 Madison WIUSA, pp 4-8
- Mrabet R, Ibno-Namr K, Bessam F, Saber N (2001) Soil chemical quality changes and implications for fertilizer management after 11 Years of No-Tillage wheat production systems in semiarid Morocco. Land Degradat Dev 12:505-517. https://doi.org/10.1002/ldr.464
- Nelson DW, Sommers LS (1982) Total carbon: In Page AI, Miller RH, Keeney DR (Eds.), Method of soil analysis, part 2, Agron Monogr 9, 2nd ed. Madison: ASA. pp 539–579
- Ogbonna DN, Isirimah NO, Ekanim P (2012) Effect of organic waste compost and microbial activity on the growth of maize in the utisoils in Port Harcourt, Nigeria. Afr J Biotechno 11(62):12546-12554
- Rajaie M, Tavakoly AR (2016) Effects of municipal waste compost and nitrogen fertilizer on growth and mineral composition of tomato. Int J Recycl Org Waste Agric 5:339–347. https://doi.org/10.1007/s40093-016-0144-4
- Rhoades JD (1982) Cation exchange capacity. In Page AL (Eds.), Methods of soil analysis part II. 2<sup>nd</sup> edition Agronomy Monogor. 9. ASA, Madison, WI. pp 149-157
- Sayğı H (2021) Effect of poultry manure and green manure on strawberry production. Int J Recycl Org Waste Agric 10:439-448.

https://doi.org/10.30486/IJROWA.2021.1910637.1139

- Sebastian DJ, Nissen SJ, Dale PW, Shaner, Butters LG (2017) Influence of soil properties and soil moisture on the efficacy of indaziflam and flumioxazin on Kochia scoparia L. Pest Manag Sci 73(2):444-451. https://doi.org/10.1002/ps.4300
- Shiyam JO, Attoe EE, Garjila AY, Assim-Ita EA, (2017) Evaluation of agronomic parameters of potted tomato (*Lycopersicon esculentum* (L) Mill) at different rates of poultry manure compost. J Applied Life Sci Int 10(4):1-5. http://doi: 10.9734/JALSI/2017/32018
- Tzortzakis N, Gouma S, Dagianta E, Saridakis C, Papamichalaki M, Goumas D, Manios T (2012) Use of fer-

tigation and municipal solid waste compost for greenhouse pepper cultivation. Sci World J 2012:1–8. https://doi.org/10.1100/2012/973193

- Ugonna CU, Jolaoso MA, Onwualu AP (2015) Tomato value chain in Nigeria: Issues, challenges and strategies. J Sci Res Rep 7(7): 501-515. https://doi.org/10.9734/JSRR/2015/16921
- Uko AE, Udo IA, Shiyam JO (2013) Effects of poultry manure and plant spacing on the growth and yield of waterleaf (*Talinum fructicosum* (L.) Juss). J Agron 12:146-152. http://doi.org/10.3923/ja.2013.146.152
- Unagwu BO (2019) Organic amendment applied to a degraded soil: short term effect on soil quality indicators. Afr J Agric Res 14(4):218-225. https://doi.org/10.5897/AJAR2018.13457
- Unagwu BO, Simmons RW, Rickson RJ (2019) Organic amendment and inorganic fertiliser addition: Effect on soil nutrient, growth and yield of maize. Middle East J Agric Res 8:445-456
- Unagwu BO, Ayogu RU, Osadebe VO (2021) Soil chemical properties and yield response of Okra (*Abelmoschus Esculentus* L) to different organic fertilizer sources. J Agric Ext 25(2):66-74. https://doi.org/10.4314/jae.v25i2.6
- Weber J, Kocowicz A, Bekier J, Jamroz E, Tyszka R, Debicka M, Parylak D, Kordas L (2014) The effect of a sandy soil amendment with municipal solid waste (MSW) compost on nitrogen uptake efficiency by plants. Eur J Agron 54:54–60.

https://doi.org/10.1016/j.eja.2013.11.014

- Wei Y, Zhao Y, Xi B, Wei Z, Li X, Cao Z (2015) Changes in phosphorus fractions during organic wastes composting from different sources. Bioresur Technol 189:349–356. https://doi: 10.1016/j.biortech.2015.04.031
- Widenfalk A, Bertilsson S, Sundh I, Goedkoop W (2008) Effects of pesticides on community composition and activity of sediment microbes - responses at various levels of microbial community organization. Environ Pollut 152(3):576–584
- Zeng G, Wu H, Liang J, Guo S, Huang L, Xu P, Liu Y, Yuan Y, He X, He Y (2015) Efficiency of biochar and compost (or composting) combined amendments for reducing Cd, Cu, Zn and Pb bioavailability, mobility and ecological risk in wetland soil. RSC Adv 5:34541–34548. https://doi.org/10.1039/C5RA04834F
- Zhao S, Liu X, Duo L (2012) Physical and chemical characterization of municipal solid waste compost in different particle size fractions. Pol J Environ Stud 21:509–515
- Zhong W, Gu T, Wang W, Zhang B, Lin X, Huang Q, Shen W (2010) The effects of mineral fertilizer and organic manure on soil microbial community and diversity. Plant Soil 326:511–522.

http://dx.doi/10.1007/s11104-009-9988-y