


Contents available at ISC and SID

Journal homepage: www.rangeland.ir



Research and Full Length Article:

Effects of Harvester Ants' Nest Activity (*Messor spp.*) on Structure and Function of Plant Community in a Steppe Rangeland (Case Study: Roodshoor, Saveh, Iran)

Mahsa Ghobadi^A, Donat Agosti^B, Mohammad Mahdavi^C, Mohammad Hassan Jouri^D

^AM.Sc. of Rangeland Management, Islamic Azad University, Nour Branch, Mazandaran, Iran (Correspondence Author), Email:Ghobadi.Mahsa@gmail.com

^BResearch Associate, Department of Invertebrate Zoology, American Museum of Natural History, New York ^CFaculty Member, Department of Rangeland Management, Islamic Azad University, Nour Branch, Mazandaran, Iran

^DFaculty Member, Department of Rangeland Management, Islamic Azad University, Nour Branch, Mazandaran, Iran

Received on: 24/11/2014 Accepted on: 02/07/2015

Abstract. Harvester ants are known as one of the most renowned bio-disturbances in the arid and semi-arid ecosystems that affecte vegetation by collecting seeds and harvesting plants. It seems that physiognomy of plant association in steppe shrub land of Roodshoor, Saveh, Iran has been highly changed by harvester ants' activities that caused to conduct this research. The study was carried out on active and inactive nests and control site from June to August 2012. Diversity indices and functional groups such as vegetative form, longevity, and photosynthesis type were analyzed as compared to criteria in three sites. Results showed that richness, diversity, and vegetation cover in the ant colonies through increasing the annual forbs and rare species (Campanula stricta and Lepidium vesicarium) were more than the control site. For evenness index, however, there was no significant difference between the control and nest sites. In contrast, the function of plant community in the active nests due to the decrease of dominant shrub frequency of the area that is Artimisia siberi by Messor spp. was less than the control site. Low diversity, richness, plant function, and high vegetation cover in inactive nests were also observed as the results of the presence and activities of the ants in the active nests. Hence, the ant activities in the active and inactive nests can bring out micro sites with different plant associations so that regarding high density and quantity of the ant nests in all the area, it can decrease the key plants and change their functions. It therefore will debilitate the stability and function of this rangeland ecosystem.

Key words: Harvester ants, Plant structure, Plant function, Rangeland, Iran, *Messor* spp.

Introduction

Such information as habitat environment. awareness of dynamic and stability of terrestrial ecosystem in short and long term periods can be achieved by studying the plant community in a given area (Ruiz & Aide, 2005) so that plant diversity is regarded in the survey (Geldenhuys, & Murray, 1993). As it is pointed out that the plant diversity is of the important indices to evaluate an ecosystem circumstances and applications (Hickman et al., 2004). Desirable plant diversity can regulate elements ecosystem in the including the maintaining of atmospheric gases equilibrium, cycling of trophic matters, regulating of hydrology and cycles, and finally weather soil conservation its fertilization and 2002). Increasing (Macneely, and protecting the plant diversity are ecologic management layouts to conduct the ecosystems terrestrial (Fakhimi-Abarghoie et al., 2011). Two aspects of plant diversity involving plant richness (number of species) and evenness (monotonic distribution and abundance of species individuals) are simultaneously evaluated (Bello et al., 2009).

Expanding the plant richness and evenness in an ecosystem represents the species cooperation and correlation which can be caused more stability of species against diseases, pests. the disequilibrium condition of the ecosystem (Ghahraman, & Atar, 1999). In recent vears, however, in accordance with global agreement, consideration function and dispersion of each species has been concerned more than its frequency (Díaz, & Cabido, Malchair et al., 2010).

In connection with this theory, evaluation and survey of functional varieties and regarding key species in a given area have been imported apropos of species diversity to stability of an ecosystem while increasing its function and managing it to use for future

(Bengtsson, 1998; Tilman et al., 1997; Hewitt et al., 2008). Species richness or diversity index cannot be obtained as stable and functional concepts for an ecosystem because complex relationships and reactions exist between species and functions (Bengtsson, Regarding different physiological and morphological traits of plants, they can perform various functions and roles in the ecosystem some of which may be longevity, photosynthesis vegetation form, rooting depth, leaf size, primary production, shooting vigour, potency of nitrogen, transforming of temperature, hydrologic dynamism and food production to other plants and animals (Tilman et al., 1997; Díaz & Cabido, 2001). Hereunto, decreasing and omitting the species which have the most important roles in the ecosystem stability and dynamism are much significant than decreasing a species with more frequency (Malchair et al., 2010).

Abiotic and biotic disturbances at spatial and time scales are the most important factors to change and shift the plant community's diversity and composition (Alba-Lynn & Detling, 2008) as these factors can help to establish some rare or less density species and may omit or decrease some other abundant species (Kirkham & Fisser, 1966).

A few researches have been conducted on different animals, especially insect with respect to their effects on the function of plant communities (Thornton & Millenbah., 2000). Ants as insects are the most effective biotic disturbers of plant communities in the arid lands (Holldober & Wilson, 1990) that they have been considered less in global positions, especially Iran.

Their abundance and multi-reactions have adapted them into one of important activators in the ecosystem function (Beattie & Culver, 1977; Cannicci *et al.*,

2008) so that they have been called the ecosystem engineers due to their performances to change the surface vegetation formation and soil structure (Macmahon *et al.*, 2000).

With relation to the ant activity and life, it can be divided into harvester, leaf-cutters, woody ants, invaders, predators, or honeydew ants (King, 1977; Farji-Brener & Ghermandi, 2000). The harvester ants as one of the most abundant ant species in the arid lands play a more significant role in changing the structures of plant communities (Ciesielski, 2008).

These ants due to their biological behaviour and nutritional function tend to collect seeds and other parts of the plants and store them in their nests, but they evict the twigs, seeds and fruit skins to the outside in a manner that this process helps to form a covered area with plants surrounding the nests which are different from the milieu vegetation (Ginzburg & Steinberger, 2008).

The significance of seed collection by the harvester ants and consequently the changes made by them in the plant community had been reported in various studies (MacMahon *et al.*, 2000; Alba-Lynn & Detling, 2008).

In this respect, Brown et al. (2012) in their investigation on the effects of harvester ants (Messor ebeninus Forel) in the deserts of Saudi Arabia reported that due to the increase of rarely-grown annual plants around their nests, the activity of these species help to increase the plant richness and diversity in the surrounding nests. The evaluation of another species of the harvester ant called Acanthomyops Claviger in grassland has shown that the activity of this ant had no impact on the plant diversity (Ciesielski, 2008).

Because of small and big colonies of the harvester ants *Messor spp*. in the long-term exclosure (40 years) in the Roodshoor shrub-land (Saveh, Iran) and according to researchers of Natural

Organisation, some bio-Resources disturbances have been seen in the plant community and structures so that current research tries to answer three questions: 1) Is there a significant difference between the plant richness, diversity, cover, and uniformity of the ant nests of Messor spp. and the control area? 2) Has the activity of the ants Messor spp. had any effect on the species and forms of a typical plant? 3) Is there a significant difference in the plant function between the nests of the ants Messor spp. and the control area? 4) Will the changes continue after the death and inactivity of a nest as well?

Materials and Methods Study area

This study was conducted in order to evaluate the effects of Harvester Ants on structure of plant community in the shrub lands of Roodshoor, Saveh, Iran. This region is located at 60 km of Tehran-Saveh highway with the latitude of 35°41′56″ 35°43′36″N to and longitude of 50°35′8″ to 50°34′52″E, and the altitude of 1120 m was selected during June to August 2012. The average slope of the area is 5% with the mean annual rainfall of 204 mm. January and July are the coldest and warmest months, respectively so that a drought period starts from mid-May to late-August. Soil texture in this area forms loamy-sandy and gravel formations.

The dominant plant cover of the area includes *Artemisia sieberi* and *Stipa hohenackeriana* along with *Salsola tomentosa*, *Brassica deflexa*, and *Poa sinaica* as co-dominant species (Mahdavi *et al.*, 2009).

Physiognomically, the area is formed by shrubs and perennial grasses referring to a steppe area. Long-term exclosure (30 ha, 40 years) as the research site exists in the area. Sheep and goat herds graze in winter and autumn periods in the outside. There are many ant colonies in the exclosure area (Fig. 1).

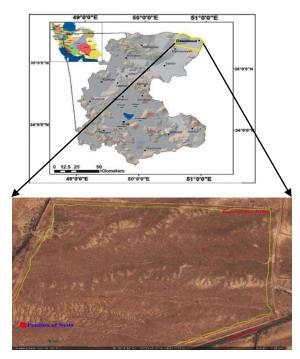


Fig. 1. Location of the Study Area and ants' colonies in the exclosure area, Roodshoor, Saveh, Iran

Ant Species Characterization

Regarding the object of this study, three sites such as active and inactive nests and control area were selected. In order to determine the dominant active ants, the sampling and picketing were done along 10 transects (with the length of 200 m) in the area. Some traits of each nest involving number of nests, geographic longitude and latitude of each nest, nest size, date and area name were recorded in each sampling point. Aspirator instrument was used to collect the ants from each nest point and the ant nests were separately kept in vials with pregnant 85% alcohol and all the traits were recorded on label of vials (Agosti et al., 2000). Three ant genera were identified in sampling period that were Messor, Catygilyphis, and Profomica (Table 1) from Hymenoptera (order), Formicidae (family) and Myrmicinae (sub family). However, the identification of all species could not meticulously conducted because it was time-consuming and difficult, and the separation of species was made easily and carefully in terms of differences in size and colour of the

workers including different structures of nests. Hence, the survey was carried out on *Messor* genus because of their nest size (mean diameter of nest was 2.3 m), and frequency in the area (8.3 nests per ha) and finally the observed changes by this genus. As a notification, all *Messor* nests were located at the bottom of *Artemisia sieberi* species (Fig. 2).

The harvester ants such as Messor spp. which are seen as one of the dominant species dwelling in the hot desert areas where the workers were observed in small and medium sizes in black formed circular flat nests in large scales and in great length. These nests noticeably observed over the area are classified in two groups: central nests including several entrances and devoid of any plantation (where its mean diameter was 1.15 m in our given area.) and the circular region surrounding the nests, which was covered with plants and leaf litters as well as different parts of the plants (where its mean diameter was 1.35 m in our given area) (Table 1).

In addition, these ants when we were tracking their nests and movements during their seed collection, left routes of traces with different lengths, while there was just one route for certain nests with this number increasing up to four routes for some others as well.

In this study site, the nests of these species were sometimes widely closer together (the closest distance estimated between two nests was 4 m) and farther away from each other (the farthest distance estimated between two nests was 9 m). The longest diameter of the whole nests for the given species was 5.5 m and the shortest diameter was 1.15 m.

Table 1. Colonies traits of Ants the study area

Genus Name	Function Group	Typical Habitat	Colour	Size	Nest Shape	Nest Density ha ⁻¹	Nest Diameter (m)	Material Composition
Messor spp.			Black	Small & medium	Flat	8.3	2.5	Seed, plant, soil
Messor spp.	Harvester	Dry region	Black &red	medium	Dome	0.9	1.46	Seed, plant, soil
Messor spp.			Black	Small	Pore	0.1	-	Soil
Catygilyphis spp.			Black	Large	Pore	1.7	-	Soil
Catygilyphis spp.	Scavenge	Steppe & desert	Black &red	Medium	Flat	0.5	0.95	Soil
Catygilyphis spp.			Orange	Small	Pore	0.2	-	Soil
Proformica spp.	Forager	-	Brown	Small	Pore	0.1	-	Soil




Fig. 2. (A) Nest of *Messor* spp. in Roodshoor & dead *Artemisia sieberi* in central of mound, (B) Control site, and (C) Inactive nest of *Messor* spp.

Vegetation Sampling

The sampling from plants was executed in mid-spring when the plants were in flowering phenological stage. To compare plants on equal-sized patches, we measured the diameter of the nests for

Messor spp. because of various nest sizes and the need to equal comparisons of treatments was measured using a measuring tape to determine a plot with a fixed size. After measuring the nest diameter, the most frequent size in the

active and dead nests of the given ant species was estimated to have a mean of 3.5 m; therefore, the circular plot in a diameter of 3.5 was determined to serve the sampling purpose in 18 active nests of *Messor spp.* located in 3 m away from each nest within 18 control plots and 7 dead nests, all of which have a diameter of 3.5 m. Plant density and cover percent were estimated in each plot regarding a quadratic method (Mesdaghi, 1999). Plant functions were also accessed via shrub forms, annual and perennial grasses and annual and perennial forbs as C₃ and C₄ format (Tilman *et al.*, 1997).

Statistical Analysis

In order to determine plant richness, species individuals were calculated in each plot. The Shannon-Winner index was used to obtain the plant diversity as below formula (Equation 1):

$$H' = -\sum_{i=1}^{s} P_i Ln(P_i)$$
 (Equation 1)

Where, P_i is the ith species number to whole number of species ratio.

The evenness index of Shannon-Winner was used to calculate the species evenness by the means of following formula (Humphries *et al.*, 1996) (Equation 2):

$$E = \frac{H'}{S}$$
 (Equation 2)

Where, H' is plant diversity and S is the number of plants.

In order to find out the ecologic range, Importance Value Index (IVI) was applied to calculate any species using below formula (Mesdaghi, 2006; Adam *et al.*, 2007) (Equation 3):

$$IVI = \frac{\sum R(D_i + C_i + F_i)}{300} \times 100 \quad \text{(Equation 3)}$$

Where, R is a relative value, and D, C, and F are density, cover, and frequency of each species, respectively. Letter i also represents the species number. In given formula, any species reaches to 300%, it will determine the ecological condition of environment.

After all, plant diversity indices were estimated using PAST_{2.3} software and in order to analyze the signifying level and perform comparisons between treatments, SPSS₂₂ was applied using ANOVA approach and Duncan test.

Results

Means Comparisons of Plant Diversity in Three Sites

In total, 31 plant species were identified in the area where 22 species were forbs, 5 grasses, and 4 shrubs. 27 species in the active nests, 31 plant species in the control site, and 6 species in the inactive nests were recorded. Data evaluation showed that the plant diversity and richness in the active nests were more than the control site (Table 2) with regard to the result that the mean number of the species in the nests (12.33) was two times more than that of control site (6.44) and six-fold more than the inactive nests (2.85). Vegetation cover in the active nests (67.88%) was approximately one and half fold higher than the control site (45.88%). The inactive nests, however, had higher values of vegetation cover (82.57%) and reversely the least plant richness and diversity as compared to the active and control sites. The evenness of plants had not also differed between the active nests and control sites, but it was significantly different from the inactive nests with less evenness (Table 2).

Table 2. Mean of Plant species richness (S), diversity (H'), and evenness (E) in the active, inactive, and control sites (Mean \pm SE)

Indices	Active nests	Control site	Inactive nests	
	(n=18)	(n=18)	(n=7)	
Vegetation Cover (%)	67.88 ^b	45.88 ^c	82.57 ^a	
Richness (S)	12.33 ^a	6.44 ^b	2.85 °	
Diversity (H')	2.26 a	1.73 ^b	0.39 °	
Evenness (E)	0.45 ^a	$0.40^{\rm a}$	0.13^{b}	

The means of the rows with same letters were not significantly different based on DMRT P<0.05 method

Important Value Index (IVI) of species in sites

As species had been floristically analysed, the maximum rates of IVI in the active nests for annual rarefied forbs of Campanula stricta were 18.78% and 1.03% for active nests and control site, respectively. Another rare annual forb that is Lepidium vesicarium was in the second rank of IVI (15.07%) in the active nests as it was 1.21% in the control site. Three rare species which were infrequently found in the area were Scabiosa Olivieri (5.89%), *Papaver* tenuifolium (6.1%) as annual forbs, and Achillea tenuifolia (7.11%) as perennial forb with higher values of IVI.

Some annual forbs which were found in the control site as well had higher IVI in the active nests; they were Anthemis gilanica, Erodium oxyrrhnchum, and Alyssum marginatum (Table 3). The highest rates of IVI in the control site were related to perennial grasses involving Stipa Hohenackeriana (9.14%)as an annual forb, Brassica deflexa (7.07%), and shrub Artemisia sieberi (5.54%) whereas A. sieberi was found as a dead plant in the active nests. Although Stipa Hohenackeriana existed in the nests, its IVI for control site (9.14%) was significantly higher than the active nests (1.12%).

The IVI rate for *Brassica deflexa* had no difference in both nests and control sites. Some shrubs were only rooted out in the control sites such as *Salsola laricina* (2.95%), *Salsola tomentosa* (2.74%), and *Ephedra strobilacea* (2.15%).

Regarding IVI calculation, annual plants incline to attend the nests; they were Taraxacum vulgare, Ziziphora tenuir, Euphorbia sororida, Centaurea bruguierane, Cousinia belanger, Senecio vernalis, Aegiplos columnaris, Bromus tectorum while the other annual and perennial species such as Centaurea behen. Astragalus Poa sinaica. chaborasicus, Hordeum morinum,

and Ferula Echinops pungenstraut, hirtella were found in the control site. The IVI rate for Silene chaetodeonla, Valerlanella, and Sisymbrium officinales had no significant (P<0.05) difference between the control and nests sites. In the inactive nests. C. stricta almost covers the site in order that the IVI rate of the species was 45.03%. S. Olivieri (1.03%), P. tenuifolium (1.05%), A. gilanica (1.07%), B. deflexa (1.03%), and A. tenuifolia (1.13%) species however have had less IVI rate as they were seldom found in the inactive sites. Considering other species in the area, they were not seen in the inactive nests as the ants evacuated the nests (Table 3).

Comparison of Plant Function Groups in Three Sites

Findings showed that functional groups of the plant community were different between the site treatments so that the control site had more various functions including life form, longevity, and photosynthesis operation apropos of the active and inactive nests (Table 4).

The functional groups had more roles than the control site with regard to the active and inactive nests. Cover percent of annual plants in the active and inactive was 62.38% and respectively and it was significantly more than perennial species for both sites given as 5.0 % and 2.14 %, correspondingly. Regarding the fact that the percentages of annual and perennial species were relatively more and less in the inactive and active nests rather than control site, perennial plants (26.44%) had more cover percent than annual plants (19.44%).

In general, there was 45.88% of vegetation cover in the area where the annual and perennial species had 19.44% and 26.44% cover, respectively. In the nests, however, from total of 67.38% cover, about 62.38% and 5.0% were attributed to the annual and perennial species, respectively. In terms of vegetative form, the forb was of the

maximum values in the active (62.94%), inactive (82.57%), and control (21.83%) sites. There was no shrub form in the active nests as 9.22% of it was in the control site (Table 4). Grass form (4.44%) was less in the control and more (14.83%) in the active nests. Grass and shrub forms did not exist in any inactive nests while annual forbs were higher than

perennial forbs in three sites. The control site however had more perennial forbs than the other sites. Photosynthetically, the function was 67.88% and 83.57% in the active and inactive nests, respectively which the total of them was C3 species. In the control site, they were 2.16% and 43.72% for C_4 and C_3 species, respectively.

Table 3. Mean of importance value index (IVI) for plants species in *Messor spp*. mounds, Control & Dead mound

nouna			IVI		Life		Photosynthesis
Family	Species Name	Control	Active	Inactive	Form	Longevity	Type
	<u> </u>	1.02	Nest	Nest			
G 1	Campanula stricta	1.03	<u>18.78</u>	<u>45.03</u>	F	A	C3
Campanulaceae	Silene chaetodeonla	1.11	1.1	-	F	A	C3
	Salsola laricina	2.07	=	-	SH	P	C4
	Salsola tomentosa	2.54	=	-	SH	P	C4
	Achillea tenuifolium	1.47	<u>7.11</u>	1.13	F	P	C3
	Anthemis gilanica	2.35	3.56	1.07	F	A	C3
	Artemisia sieberi	<u>5.54</u>	-	-	SH	P	C3
Compositae	Centaurea behen	3.84	3.01	-	F	A	C3
	Centaurea bruguierane	1.04	1.21	-	F	A	C3
	Cousinia belanger	1.07	1.25	_	F	Α	C3
	Echinops pungenstraut	1.18	1.05	_	F	A	C3
	Senecio vernalis	1.06	1.12	_	F	A	C3
	Taraxacum vulgare	1.32	1.61	_	F	A	C3
	Alyssum marginatum	2.11	3.17	_	F	A	C3
Cruciferae	Brassica deflexa	7.07	7	1.03	F	A	C3
erwegerwe	Lepidium vesicarium	$\frac{7.67}{1.21}$	<u>15.07</u>	-	F	A	C3
	Sisymbrium officinale	1.05	1.06	-	F	A	C3
	Stipa hohenackeriana	9.14	1.12	-	G	P	C3
Gramineae	Aegilops columnaris	1.07	1.17	-	G	A	C3
	Bromus tectorom	1.21	2.09	-	G	A	C3
	Hordeum morinum	2.11	1.2	-	G	A	C3
	Poa sinaica	2.15	1.07	-	G	P	C3
Ephedraceae	Ephedra strobilacea	2.15	_	-	SH	P	C3
1	Euphorbia sororida	1.14	2.02	-	F	A	C3
Dipsacaceae	Scabisa oliveri	1.1	5.89	1.03	F	A	C3
Geraniaceae	Erodium oxyrrhnchum	2.2	3.4	-	F	A	C3
Labiatae	Ziziphora tenuir	1.62	2.73	-	F	A	C3
Papaveraceae	Papaver tenuifolium	1.09	6.07	1.05	F	A	C3
Papilionaceae	Astragalus chaborasicus	2.08	1.1	-	F	P	C3
Umbelliferae	Ferula hirtella	2.12	1.11	_	F	P	C3
Valerianaceae	Valerlanella oxyrrhyncha	1.02	1.04	-	F	A	C3

A= annual, P= perennial, F= forb, G= grass, SH=shrub

The underlined data has higher values of IVI for treatments

Table 4. Mean $(\pm SE)$ cover percent of different function groups of plants in control, active, and inactive sites

Functional Groups	Control Site	Active Nests	Inactive Nests
Annual	19.44 ± 0.02^{c} *	62.38 ± 0.21 b	81.43 ± 0.14 ^a
Perennial	26.44 ± 0.05^{a}	$5.00 \pm 0.004^{\text{ b}}$	$1.14 \pm 1.80^{\circ}$
Grass	$14.83 \pm 2.30^{\text{ a}}$	$4.44 \pm 0.01^{\text{ b}}$	=
Forb	$21.83 \pm 0.42^{\circ}$	62.94 ± 0.94 b	$82.57 \pm 1.30^{\text{ a}}$
Shrub	9.22 ± 0.01	-	-
Annual grass	$2.16 \pm 0.03^{\ b}$	$2.50 \pm 0.02^{\rm a}$	=
Perennial grass	12.66 ± 3.20^{a}	$1.94 \pm 0.74^{ m b}$	-
Annual forb	$17.27 \pm 2.20^{\circ}$	$59.88 \pm 1.2^{\text{ b}}$	81.42 ± 0.14^{a}
Perennial forb	4.55 ± 0.75^{a}	$3.05 \pm 0.70^{\text{ b}}$	$1.14 \pm 1.30^{\text{ c}}$
C3 photosynthesis type	$43.72 \pm 2.50^{\text{ c}}$	$67.38 \pm 2.4^{\text{ b}}$	82.57 ± 0.01^{a}
C4 photosynthesis type	2.16 ± 0.001	-	-

The means of the rows with same letters were not significantly different based on DMRT P<0.05 method

Discussion

According to the obtained results in the area, Messor spp. species could clearly change the plant community in the nests so that the plant diversity, richness, and cover were higher around the nests. Variety in plant functio, such as life form, longevity, and photosynthesis structure in the control site was more than nests. The inactive nests of the other sites, however, had higher values of vegetation cover, richness, diversity, and functional vigour. Plant association generally was different around the nests as compared to the other areas. This case was on account of tendency for the harvester ants to collect the species seeds and aggregate them around and inside the nests as it was emphasized by many researchers in different climatic conditions and different species of ants (Dauber et al., 2006). Increase of diversity and richness in nests site was caused by increasing different plant species and the presence of rare and annual species in nests which had been rarely found in the region (Wilby et al., 2001; James *et al.*, 2008) so that IVI also underscored by these species concerning the ecologic conditions of nests. This result is in accordance with other researches in connection with different species of the Messor genus (Wilby et al., 2001; Brown et al., 2012). During this investigation, changes in plant communities in the nests were due to several reasons. In the case of ants, the

collection and distribution of plant seeds directly or changes of soil indirectly reduced competition by removing the seeds and harvesting some plants in their nests (Farji-Brener& Ghermandi, 2000).

In spite of that, most of researches about the harvester ants' activities put emphasis on grass forms in the nests rather than the other forms (Peters et al., 2005; Nicolai et al., 2008), but in the area, the Messor ants had more effects on the increase of forbs in comparison with the other plant forms; this result is confirmed by some researchers' reports (Whitford, 1988; Danin & Yom-Tov, 1990). Attendance and increase of annual scarce forbs such as Campanuala stricta. Lepidium vesicarium, Papaver tenuifolium, Scabiosa Olivieri, perennial forbs like Achillea tenuifolia in the nests had highly related to the ant activities. Some annual forbs also increase the nests although they can be found around the nests (Table 3). Even though Aegilops columnaris and Bromus tectorum as grass forms can be observed in the nests, but they comprise less formation in plant composition of the nests. On the subject of this result, many researches had showed that modification and changes in the nests by different ants and their activities can contribute to the rehabilitation, establishment, density increase, and dispersion of some rare species showing the complicated-bilateral relationship between ants and plants (Lesica & Kannowski, 1998).

Improving soil properties, ameliorating and increasing soil fertility considered as limiting factors to plant growth in dry areas can be modified by the Messor ants and consequently, the plant cover, diversity, and richness are increased in the area (Ghobadi, 2013). According to and Human (1997) study, vegetation cover of annual forb Lipidum nitidum in the M. anderei nests was two times more than the cover around the nests because of soil reforms and changes. Whiteford et al. (2008) also revealed that the increased Eroduim texanum in the nest of Pogonomyrmex rugosus was due to the heightening of soil nitrogen as an important factor which was obtained by decomposing grasses and perennial plant roots. Harvester ants also increase the temperature, weathering, humid, and soil flaccidity. Hence, their nests are suitable to establish some plants (Satti et al., 2003; Farji-Brener & Chermandi, 2008). As much as rain and thermal differences are taken into account as limited factors in the arid lands, the harvester ants remove plants and their remnants in the nest surface and help to direct sunlight and as a consequence, the temperature to breed larva and queen is increased (Brown et al., 2012). In this regard, soil water capacity will be increased because of micro corridors (Cammeraat et al., 2002). Increasing soil moisture in the nests can help the plant germination and growth when rainfall is less or drought periods start (Nicolai et al., 2008). Differences in soil properties therefore can make various micro-sites of plant community in the area. According to Farji-Brener & Ghermandi (2000) study, increase of plant diversity and richness in the nests of Leaf-eating ants called Acromyrmex lobicornis comparison with surrounding areas was caused by modifying the soil, not by the seeds collected because both exotic and native plants were increased around nests. But in our region regardless of Brassica deflexa as one of the dominant plants in

the same nest and control area, most of the dominate plants decreased in Messor spp. nests as compared to control area (Table 3). So, we can say that changes in plant community around the nests in addition to soil improvement can be more effective and as a result, they have emerged by harvester ants seeding and also reducing plant competition. Some studies had reported a high rate of seeding by harvester ants, declined cover, richness and diversity of plant (King, 1977; Nowak et al., 1990; Azcárate & Begoña, 2007). However, regarding the harvester ant colonies in seed collecting, feeding them or just feeding seeds of Elaisome, the other seeds can remain and help the growth and production of plant ecosystems, especially in drought years when plant seeding is associated with a sharp decline (Andersen et al., 2000; Fokuhla et al., 2012). Then, the harvester ants act with respect to the distributed preferred plant seeds in better sites around their nests so that it can help them reproduction increase the distribution.

On the other hand, the nest making by Messor spp. with the dominant plant of Artemisia siberi in the area and killing of it caused the absence of this in the nests although it could reduce the competition and increase the resources for other plant species in the nests in a manner that they are few or rare in the desired region but because of different life forms and differences in their structure and function, different effects can be observed on ecosystem processes (Bestelmeyer et al., 2006); also, the key role of this shrub plant which is always important for multiple sources in dry environment by extensive root system concerning its effects on the soil water balance, climate cycle as compared to grass and forbs (Hooper & Vitousek, 1997; Eldridge et al., 2009) can be harmful to the stability and dynamics of the region. A.siberi damaging by Messor spp. in the center of nests can have some reasons given that there can be more food sources, better soil conditions and thermal balance that can be a good place to start nests. According to some studies, the richness and presence of ants have positive correlations with shrub cover and they are suitable for nest building and housing (Casanova et al., 2006). Ants using can reduce A.siberi resources available resources, too (Jurgens et al., 2006). It is possible that *Messor spp.* may attract some materials and elements in different parts of A.siberi and different parts of roots of this plant have been destroyed; another reason may be formic acid or toxins produced by the ant body as high acidity may be harmful to this plant (Morawetz et al., 1992); however, complete identification of destruction needs more investigation. Other perennial grasses such as Stipa hohenackeriana are important as one of the key plants in this area and also in steppe ecosystems due to drought resistance by increasing the flow of water and nutrients (Palmer et al., 2001) due to few comparisons with control sites, the absence of other shrub species like Salsola tomentosa, Salsola laricina and Ephedra strobilacea despite presence of this plant and other grasses like Poa sinaica and Hordeum morinum in nests (Table 3). It can be claimed that the shrubs and grass species were few in the composition of nests. However, forbs were the dominant form in control plots but grasses and shrubs had much greater proportion than nests. In this regard, Wilby et al. (2001) reported that the activity of M. ebeninus increased forbs of Antemis pseudocotula and decreased grass Stipa capensis in nests as compared to control areas. Accordingly, S. capensis is one of the most common plants that their seeds with high rate are collected by M. ebeninus.

Also, all the processes and activities of *Messor spp*. decreased perennial plants, palatability and different photosynthetic performance around their nest (Table 4). Importance of C3 and C4 photosynthetic

as two distinct pathways (Matsuoka & Hatha, 1987) and due to the survival of species, short-lived plants are more vulnerable and variable to the stresses long-lived plants with more resistance (Bengtsson, 1998; Díaz & Cabido, 2001) considered as functional characteristics. Brown et al. (2012) showed the effects of M. ebeninus Forel nests in Kuwait desert on the increased annual plants so that these plants with the establishment in nests as suitable sites were adapted, grown and produced soon. The growth of these plants decreased the seed germination of other native plants due to the increased competition and (Farji-Brener declined resources &Ghermandi, 2000; Brown et al., 2012). So, ants can reduce competitiveness through seeding or harvesting the plants, and support rare plants or low-power to grow around their nests (Dostal, 2007). All of them can indirectly contribute to the function of plant community in the nests.

In this study, *Messor spp.* leaving their nests caused different plant community and soil properties as studies on soil characteristics of dead nests showed that after leaving the nests, all soil changes get back to its original state over time (Ghobadi, 2013). Also, all characteristics had changed, this was a reason that queen did not choose the sites with high plant diversity to build a nest and therefore, it was not due to initial differences in plant community in the area (Lesica & Kannowski, 1998; Nowak et al., 1990). In dead nests, diversity, richness, and function of plants were significantly decreased. In contrast, vegetation cover increased strictly active (82.57%)more than nests (67.88%) and control site (46.88%). As almost all surfaces of dead mounds with vegetation, especially C. stricta were covered and regarding high amount of this plant in active nests, it can be argued that high amounts of seeds were collected by *Messor spp.* and the remaining seeds were grown in dead nests after leaving. In addition, some species such as *S.oliveri*, *P.tenuifolium*, *A. gilanica*, *B.deflexa* and *A.tenuifolia* had few presences in dead mound indicating that their seeds are collected by ants too, but the absence of *L.vesicarium* that was one of the most abundant plants in the active nests and also other species may be because of their dependence on seed collection or soil improvement by ants as after ants left their nests, all these activities were stopped; also, another reason can be high rate of seeding for these plants by ants.

Conclusion

In the area, the harvester ants (Messor spp.) changed the vegetation structures so that they caused to increase the species diversity and richness in the nests. They, however, were not useful with a view to functional aspects. The ant activities caused to decrease the key species such as A. sieberi and S. hohenackeriana whereas rare and annual species were increased in the area. Although the ant activities affected small areas, the number of nests countervails this paucity. Even after evacuating the ants from nests, plenteous non-key species were observed in the inactive nests. It seems that lack of grazers in the exclosure area caused to make the harvester ants active so that they are changing the vegetation function without any annoyance. The long term exclosure can cause the changing of vegetation structures and features in a similar area via the activation of some small living things such as ants.

Acknowledgements

We would like to thank Dr. Helen Alipanah, Dr. Omid Paknia, Dr. Mjid Iravani, and Miss Samaneh Nasiri for their considerable comments and suggestions.

Literature Cited

- Adam, J. H., Mahmud, A. M. & Muslim, N. E. 2007. Cluster analysis on floristic and forest structure of hilly lowland forest in Lak Kawi, Sabah of Malaysia. *International Jour. Botany*, 3: 351-358.
- Alba-Lynn, C. & Detling, J. K. 2008. Interactive disturbance effects of two disparate ecosystem engineers in North American short grass steppe. *Oecologia*, 157: 269-78.
- Agosti, D., Majer, J. D., Alonso, L. E. & Schultz, T. R. 2000. Ants: standard methods for measuring and monitoring biodiversity, Smithsonian Institution Press, Washington, D. C. Andersen, A., Azca, F. & Division, C. 2000. Seed selection by an exceptionally rich community of harvester ants in the Australian seasonal tropics. *Jour. Animal Ecology*, 69: 975-984.
- Azcárate, F. M. & Begoña, P. 2007. Harvester ants (*Messor barbarus*) as disturbance agents in Mediterranean grasslands. *Jour. Vegetation Science*, 18: 103-110.
- Beattie, A. J. & Culver, D. C. 1977. The Effects of the mound nests of the ant, Formica obscuripes, on the surrounding vegetation. Am Midl Nat, 97: 390-399.
- Bello, N., Casals, P., Leps, J. & Sebastia, M. T. 2009. Relating plant species and functional diversity to community d13C in NE Spain pastures Francesco de Agriculture, Ecosystems and Environment, 131: 303-307.
- Bengtsson, J. 1998. Which species? What kind of diversity? Which ecosystem function? Some problems in studies of relations between biodiversity and ecosystem function. *Applied Soil Ecology*, 10: 191-199.
- Bestelmeyer, B. T., Ward, J. P., Herrick, J. E., & Tugel, A.J. 2006. Fragmentation effects on soil aggregate stability in patchy arid grassland. *Rangeland Ecol Manage*, 59: 406 415.
- Brown, J. F. & Human, G. 1997. Effects of harvester ants on plant species distribution and abundance in serpentine grassland. Oecologia, 112: 237-243.
- Brown, G., Scherberb, C., Ramos, Jr. & Ebrahimde, E. 2012. The effects of harvester ant (*Messor ebeninus* Forel) nests on vegetation and soil properties in a desert dwarf shrub community in north-eastern Arabia. *Flora*, 207: 503-511.
- Cammeraat, L. H., Willott, S. J., Compton, S. G. & Incoll, L.D. 2002. The effects of ants' nests on the physical, chemical and hydrological

- properties of a rangeland soil in semi-arid Spain. *Geoderma*, 105: 1-20.
- Cannicci, D., Fratini, S., Smith, T. J., Offenberg, J., Dahdouh Guebas, F. & Aquatic, S. 2008. Faunal impact on vegetation structure and ecosystem function in mangrove forests: A review. *Botany*, 89: 186-200.
- Casanova, L., Ríos, B., Alfonso, V. & Rico-Gray, V. 2006. Ant diversity and its relationship with vegetation and soil factors in an alluvial fan of the Tehuacán Valley, Mexico. *Bactaoecologica*, 29: 316-323.
- Ciesielski, J. 2008. The Effects of Ant Mounds of *Acanthomyops claviger* on Floral Diversity in a Restored Tallgrass Prairie. ESSAI, 6: 36-40.
- Danin, A. & Yom-Tov, Y. 1990. Ant nests as primary habitats of *Silybum marianum* (Compositae). *Plant Syst*, 169: 209-217.
- Dauber, J., Rommeler, A. & Wolters, V. 2006. The ant *Lasius flavus* alters the viable seed bank in pastures. *Eur Jour. Soil Biol*, 42: 157–163.
- Díaz, S. & Cabido, M. 2001. Plant functional diversity matters to ecosystem processes. *Ecology & Evolution*, 16: 646-655.
- Dostal, P. 2007. Population dynamics of annuals in perennial grassland controlled by ants and environmental stochastic city. *Jour. Vegetation Science*, 18: 91-102.
- Eldridge David J., Walter G. Whitford and Benjamin D. Duval 2009. Animal disturbances promote shrub maintenance in a desertified grassland. *Jour. Ecology*, 97: 1302–1310.
- Fakhimi Abarghoie, E., Mesdaghi, M., Gholami, P. & Naderi Nasrabad, H. 2011. The effect of some topographical properties in plant diversity in Steppic Rangelands of Nodushan, Yazd Province, Iran. *Iranian Jour. Range and Desert Research*, 18: 42-47, (in Persian).
- Farji-Brener, A. G. & Ghermandi, L. 2000. The influence of nests of leaf-cutting ants on plant species diversity in road verges of northern Patagonia. *Jour. Veg. Sci.* 11: 453-460.
- Farji-Brener, A. G. & Ghermandi, L. 2008. Leaf-cutting ant nests near roads increase fitness of exotic plant species in natural protected areas. *Proc. R. Soc.* 275: 1431-1440.
- Fokuhla, G., Heinzeb, J. & Poschloda, P. 2012. Myrmecochory by small ants Beneficial effects through elaiosome nutrition and seed dispersal. *Acta. Oecologica*, 38: 71-76.
- Geldenhuys, C. J. & Murray, B. 1993. Floristic and structural composition of Hanglip forest in lowland Costa Rica. *Biotropica*, 29: 15-28.

- Ginzburg, W.G. & Steinberger, W. 2008. Effects of harvester ant (*Messor* spp.) activity on soil properties and microbial communities in a Negev desert ecosystem. *Bio Fertile soils*, 45: 165-173.
- Ghahraman, A. & Atar, F. 1999. Plant species diversity of Iran. Tehran University. 1176 pp, (In Persian).
- Ghobadi, M., 2013. The effects of harvester ants nests activities (*Messor spp.*) on some properties of soil and structure and function of plants in steppic rangeland of Roodshoor. Islamic Azad university of Noor, M.Sc. thesis (In Persian).
- Hickman. R., David, C., Hartnett, C. & Clenton, E. 2004. Grazing management effects on plant species diversity in tall grass prairie. *Jour. Range Manag.* 57: 58-65.
- Hewitt, E., Thrush, S. F. & Dayton, P. D. 2008. Habitat variation, species diversity and ecological functioning in a marine system. Journal of Experimental Marine Biology and Ecology, 366: 116-122.
- Holldober, B. & Wilson, E. O. 1990. The Ants. The Belknap Press of Harvard University Press, Cambridge, MA.
- Hooper, D. U. and Vitousek, P. M. 1997. The effects of plant composition and diversity on ecosystem processes. *Science*, 277: 1302–1305.
- Humphries, C. J., Williams, P. H. & Vane-Wright, R.I. 1996. Measuring biodiversity value for conservation. Annual Review of Ecology and Systematic, 26: 93-111.
- James, A. I., Eldridge, D. J., Koen, T. B. & Whitford, W.G. 2008. Landscape position moderates how ant nests affect hydrology and soil chemistry across a Chihuahuan Desert watershed. *Landscape Ecol*. 23: 961–975.
- Jurgens, A., Feldhaar, H., Feldmeyer, B., & Fiala, B. 2006. Chemical composition of leaf volatiles in Macaranga species (Euphorbiaceae) and their potential role as olfactory cues in host-localization of foundress queens of specific ant partners. Biochemical Systematics and Ecology. 97: 1-13.
- King, TJ. 1977. The plant ecology of ant-hills in calcareous grasslands (Patterns of species in relation to ant-hills in southern England). *Jour. Ecol.* 65: 235-256.
- Kirkham, D. & Fisser, H. 1966. Rangeland relations and harvester ants in North central Wyoming. *Range Manage*. 25: 55-60.
- Lesica, P. & Kannowski, P. B. 1998. Ants create hummocks and alter structure and vegetation of

- a Montana fen. The American Midland Naturalist, 139: 58-69.
- Mahdavi, M., Arzani, H. & Jouri, M. H. 2009. Analysis of rangeland conditions changes using of qualitative method of rangeland health. *Rangeland Jour.* 3: 397-411 (In Persian).
- Macmahon, J. A., Mull, J. F., Crist, T. O. 2000. Harvester ants (*Pogonomyrmex* spp.): their community and ecosystem influences. Annual Review of Ecology and Systematic. 31: 265-291.
- Macneely, A. 2002. Forest biodiversity at the ecosystem level: where do people fit in? *Unasylva. Jour.* 53: 10-15.
- Malchair, S., De Boeck, H. J., Lemmens, H. M., Ceulemans, R., Merckx, R., Nijs, I. & Carnol, M. 2010. Diversity–function relationship of ammonia-oxidizing bacteria in soils among functional groups of grassland species under climate warming. *Applied Soil Ecology*, 44: 15-23.
- Matsuoka, M. & Hata, S. 1987. Comparative Studies of Phosphoenolpyruvate Carboxylase from C3 and C4 Plants. *Plant Physiol*, 85: 947-951.
- Mesdaghi, M. 1999. Rangeland & Rangeland management in Iran. Jihad Daneshgahi of Mashhad Press . 280 p. (In Persian).
- Mesdaghi, M. 2006. Plant Ecology. Jihad Daneshgahi of Mashhad Press. 187p. (In Persian).
- Morawetz, W., Henzl, M. & Wallnöfer, B. 1992. Tree killing by herbicide producing ants for the establishment of pure *Tococa occidentalis* populations in the Peruvian Amazon. Biodiversity & Conservation. 1: 19-33.
- Nicolai, N., Smeins, F. E. & Cook, J. L. 2008. Harvester ant nests improve recovery performance of drought impacted vegetation in grazing regimes of semiarid Savannah, Texas. *Midl. Nat.* 160: 29-40.
- Nowak, R., Nowak, C., De Rocher, T., Cole, N. & Jones, M. 1990. Prevalence of *Oryzopsis hymenoides* near harvester ant mounds: indirect facilitation by ants. *Oikos*, 58: 190-198.
- Palmer, A. R., Killer, F. J., Avis, A. M., and Tongway, D. J. 2001. Defining function in rangelands of the peddie district, eastern cape, using landscape function analysis. *Afr. Jour. Range & Forage Sci*, 18: 53-58.
- Peters, H. Chiariello, A., Mooney, N. R. H. Levin, A.S.A. & Hartley, A. E. 2005. Native harvester ants threatened with widespread displacement exert localized effects on serpentine grassland

- plant community composition. Oikos, 109: 351–359.
- Ruiz, J. M., & Aide, M. C. 2005. Vegetation structure, species diversity, and ecosystem processes as measures of restoration success. *Forest Ecol. Manag.* 218: 159-173.
- Satti, P., Mazzarino, M., Gobbi, M., Funes, F., Roselli, L. & Fernandez, H. 2003. Soil N dynamics in relation to leaf litter quality and soil fertility in north western Patagonian. forests. *Jour. Ecol.* 91: 173–181.
- Tilman, D., Knops. J., Wedin, D., Reich, P., Ritchie, M. & Siemann, E. 1997. The Influence of Functional Diversity and Composition on Ecosystem Processes. *Science*, 277: 1300-1302.
- Thornton, R. C. & Millenbah, K. F. 2000. An evaluation of techniques for tall grass prairie creation, Rose Lake Wildlife research area. Clinton County, Michigan. Michigan Academician, 32: 299-309.
- Whitford, W. G. 1988. Effects of harvester ant (*Pogonomyrmex rugosus*) nests on soils and a spring annual, *Erodium texanum. S. W. Nat.* 33: 482-485.
- Whitford, W. G., Barness, G. & Steinberger, Y. 2008. Effects of three species of Chihuahuan desert ants on annual plants and soil properties. *Jour. Arid Environments*, 72: 392-400.
- Wilby, A., Shachak, M. & Boeken, B. 2001. Integration of ecosystem engineering and trophic effects of herbivores. *Oikos*, 92: 436-444.

اثرات فعالیت و لانههای مورچه دروگر (.Messor spp) بر ساختار و عملکرد جامعه گیاهی مراتع (منطقه موردی: مرتع استپی رودشور ساره)

مهسا قبادی $^{\text{lib}}$ ، دونات آگوستی $^{\text{p}}$ ، محمد مهدوی $^{\text{s}}$ ، محمدحسن جوری

الف کارشناسی ارشد رشته مرتعداری، دانشگاه آزاد اسلامی، واحد نور (نگارنده مسئول)، پست الکترونیک: Ghobadi.Mahsa@gmail.com

باستاد پژوهش گروه جانورشناسی بی مهرگان آمریکا، موزه تاریخ طبیعی، نیویورک

.

جود عضو هیئت علمی گروه منابع طبیعی، دانشگاه آزاد اسلامی، واحد نور

تاریخ دریافت: ۱۳۹۳/۰۹/۰۳ تاریخ پذیرش: ۱۳۹۴/۰۴/۱۱

چکیده. مورچههای دروگر به عنوان یکی از شناخته شده ترین نوع اختلالات زیستی در اکوسیستمهای خشک و بیابانی محسوب میشوند که با دو مکانیسم جمعآوری بذر و دروی گیاهان بر ساختار فلورستیک هر منطقه تاثیر می گذارند. به نظر می رسد سیمای ظاهری جامعه گیاهی منطقه استپی رود شور ساوه (ایران) تحت تأثیر مورچه دروگر (Messor spp.) دچار تغییرات شدیدی شده که انگیزهای برای این تحقیق شده است. مطالعه بروی لانههای فعال و غیر فعال هم اندازه و نیز سایت شاهد انجام شد. شاخصهای تنوع و گروههای عملکردی نظیر فرم رویشی، طول عمر و نوع فتوسنتز گیاهان، بعنوان معیارهای مورد مقایسه بین سه سایت، مورد تجزیه و تحلیل قرار گرفتند. نتایج نشان داد که غنا، تنوع و پوشش گیاهان در لانههای Messor spp به واسطه افزایش گیاهان فورب به ویژه برخی از فوربهای یکساله و نادر منطقه مانند Campanula stricta و Lepidium vesicarium و Lepidium vesicarium بیشتر از منطقه شاهد بود، اما از لحاظ یکنواختی گیاهان تفاوت معنی داری بین منطقه شاهد و لانهها مشاهده نشد. عملکرد جامعه گیاهی در لانه .Messor spp بواسطه از بین بردن گیاهان غالب منطقه Messor spp توسط این نوع مورچه نسبت به شاهد پایین تر بود. کاهش معنی دار تنوع، غنا، عملکرد گیاهی و افزایش چشمگیر پوشش بعد از تخلیه لانهها و مرگ مورچهها نیز نشان دهنده تاثیراتی بوده که در نتیجه حضور و فعالیت مورچهها در لانههای فعال رخ داده است و ناشی از تفاوتهای اولیه مکان نیست. بنابراین فعالیت مورچههای در لانههایشان و همچنین بعد از ترک لانهها میتواند باعث بوجود آمدن سایتهای مجزای Messor spp. منطقهای با جامعه گیاهی متفاوت در این مرتع شود که اگرچه باعث افزایش تنوع و پوشش گیاهی خواهد شد اما این اثر با توجه به تعداد و تراکم لانههای .Messor spp در مقیاس منطقه می تواند در بلند مدت به دلیل کاهش گیاهان کلیدی و گروههای عملکردی متفاوت برای پایداری و عملکرد این اکوسیستم مرتعی مناسب نياشد.

کلمات کلیدی: مورچههای دروگر، ساختار گیاهی، عملکرد گیاهی، مرتع، ایران، Messor spp.